CHRYSLER Compass Maintenance Open (Prepare to Replace Brake Pad)

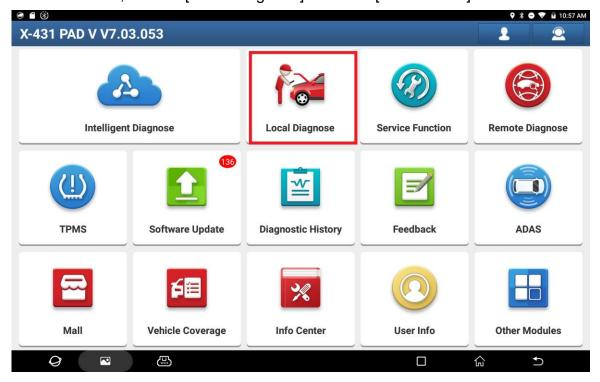
Supported equipment: Launch's full range of comprehensive diagnostic equipment

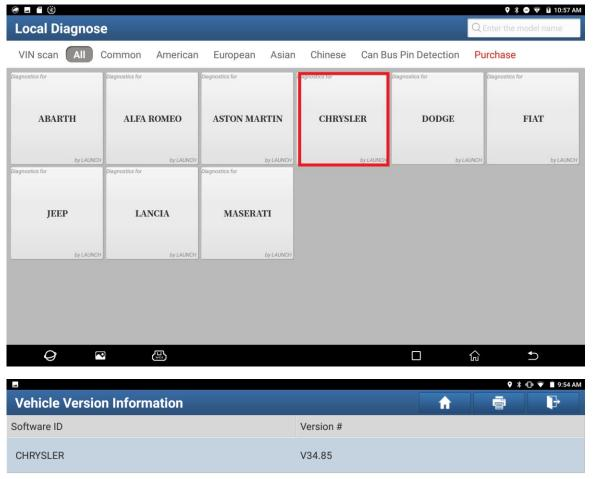
Current equipment: PAD V

Function description: Before the brake pad on CHRYSLER Compass is replaced, it is necessary to perform the maintenance open function.

Tested model: CHRYSLER/2022/Compass, VIN is: 988671143NKN*****

1. On a PAD V, choose [Local Diagnose] and then [CHRYSLER] to test.





CHRYSLER/JEEP/DODGE V34.85

Introduction

ECU Coverage:

Engine, Automatic Transmission, Anti-lock Brake, Airbag, Body, A/C, Dashboard, Memory Seat, Trap-door, Steering Angle, Wireless Control Module, Tire Pressure, etc.

- Read Car Computer Information
 Read Car Fault Information
- Clear Car Fault Information
 Read Car Running Data
- Actuation Test For Car Component

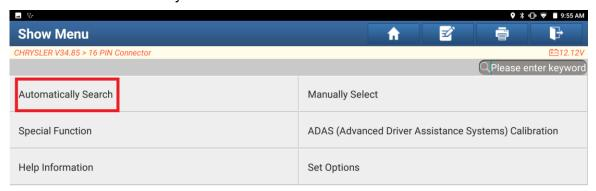
Special Functions:

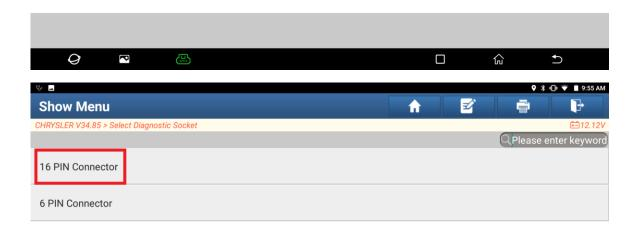
• ENGINE [Engine System]:

Check PCM Odometer, Check PCM VIN, Learn ETC, Reset ECU, Reset Memory, Clear Variable Line Pressure(VLP) Counters, Relearn Cam/Crank, Injector Quantity Adjustment, View/Reset duty cycle accumulators, View/reset trip information accumulators, Enable / Disable vehicle features, Reset Nox adsorber counts, Reset after treatment trip information, Turbo actuator pre-align / self calibrate, Reset regenerative filter timers, Reset Fuel Pressure Limiting Valve Accumulators, Stationary Desoot, View/Reset Duty Cycle Maps, Idle Shutdown Timer Adjustment, Oil Change Monitor Type, View/Reset NAC After Treatment Over Temp Events, Manual DPF Regeneration, DPF Replacement,



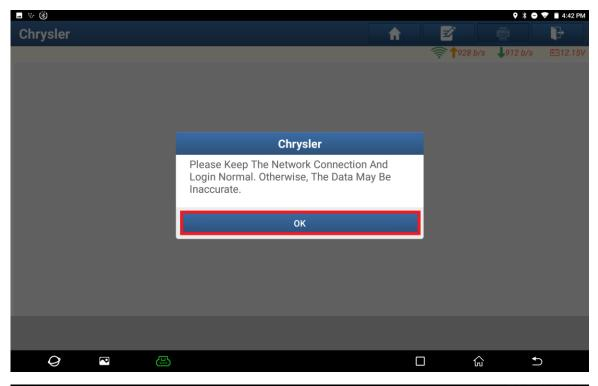
2. Click [16 PIN Connector] and choose [Automatically Search] to identify car models automatically.

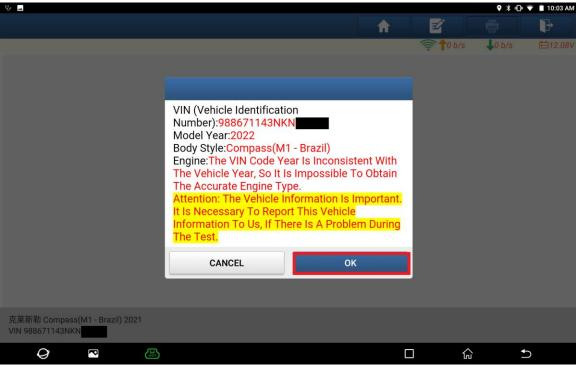




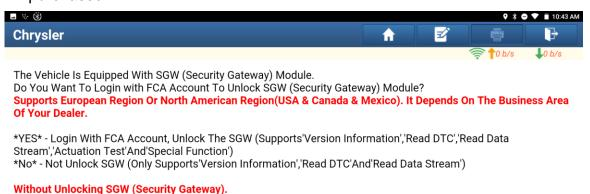


3. Click OK. It displays a prompt message indicating that the SGW needs to be unlocked.





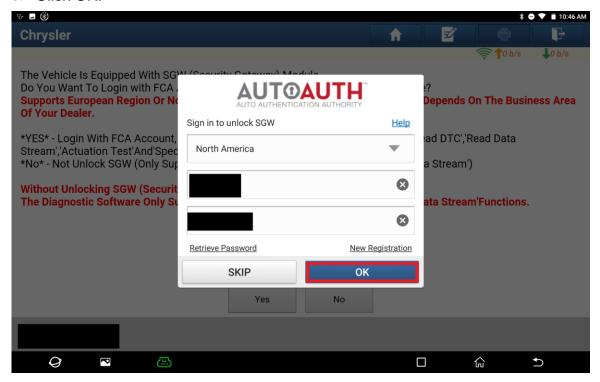
4. Click [Yes], choose [North America], and input the FCA account you purchased.

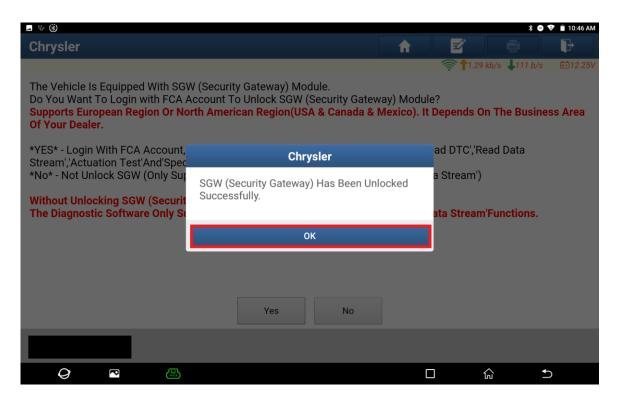


The Diagnostic Software Only Supports'Version Information', 'Read DTC'And'Read Data Stream'Functions.

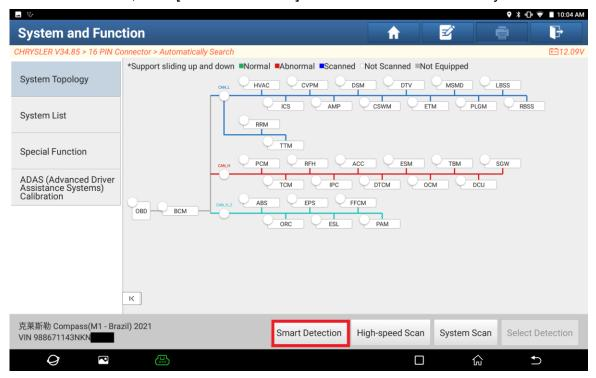
Yes No 0 B Chrysler Sign in to unlock SGW The Vehicle Is Equipped With SG Region Select Do You Want To Login with FCA Supports European Region Or No Of Your Dealer. Depends On The Business Area *YES* - Login With FCA Account, ad DTC','Read Data Stream', 'Actuation Test' And 'Spec' *No* - Not Unlock SGW (Only Sup SKIP ОК a Stream') Without Unlocking SGW (Security Gateway) t У × q е u 0 р f k d h j a S g ? b Z С m Χ ٧ n ?123 English **(2)** 0 8 **:::**

5. Click OK.

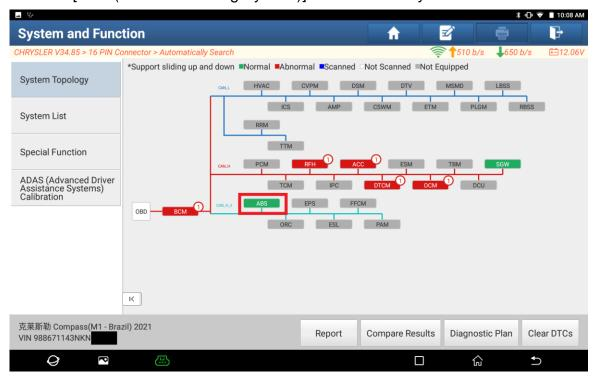


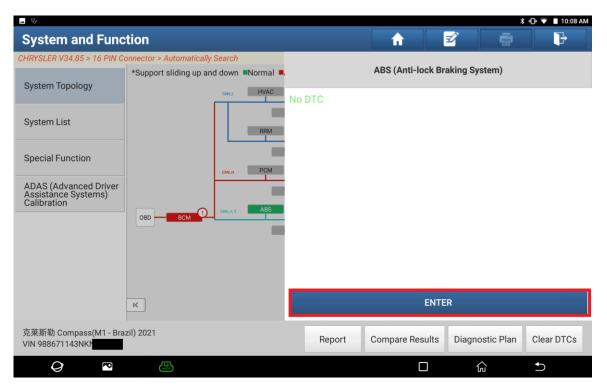


6. On the PAD V, click [Smart Detection] to scan the entire vehicle systems.

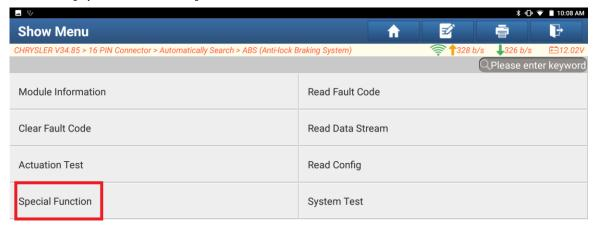


7. Click [ABS (Anti-lock Braking System)] to access the system.



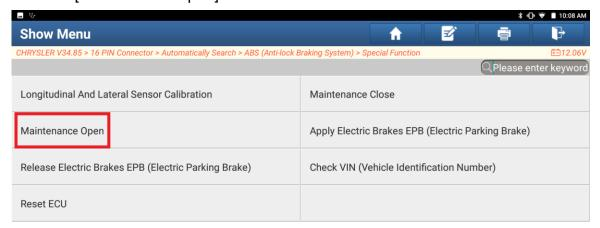


8. Click [Special Function].



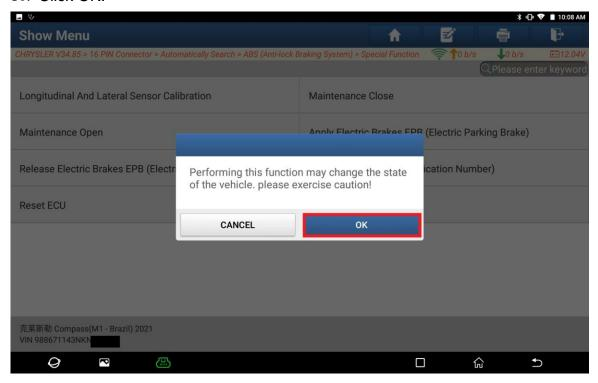


9. Click [Maintenance Open].

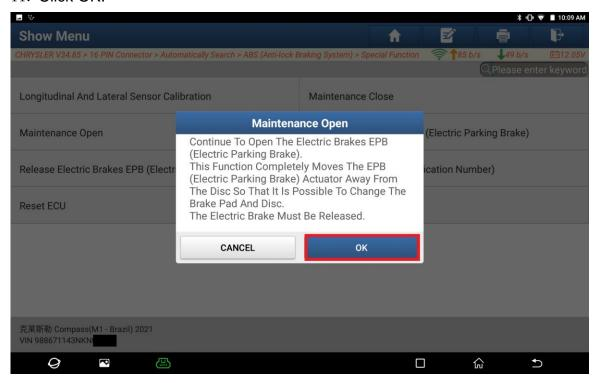




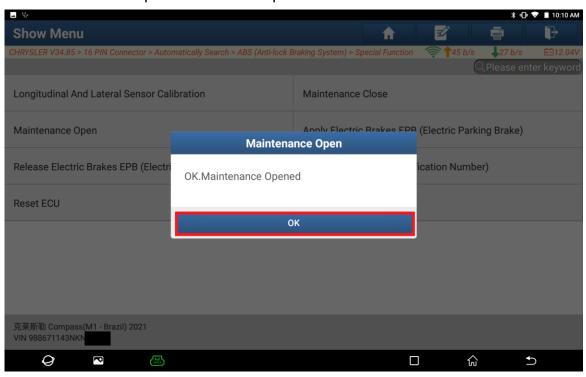
10. Click OK.



11. Click OK.



12. Click OK. The operations are completed.



Statement:

The content of this document is copyrighted by Shenzhen Launch Tech Co., Ltd., and no individual or organization may quote or reprint it without consent.