GM GMC Yukon Suspension Position Sensor Trim Height

Supported equipment: Launch's full range of comprehensive

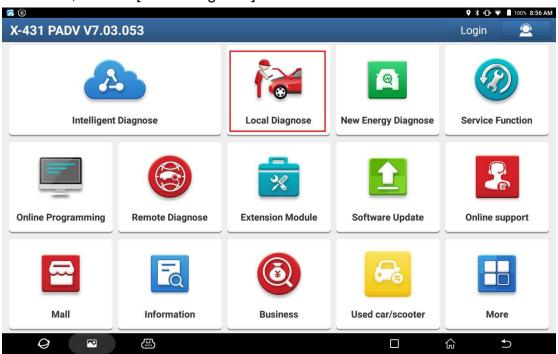
diagnostic equipment

Current equipment: PAD V

Function description: suspension position senor trim height

Tested model: 2015 GMC Yukon VIN: 1GKS1CKJ5FR2*****

1. It is necessary to stop the vehicle before performing this function. On a PAD V, choose [Local Diagnose].



2. Then, choose [GM] to test.



INTRODUCTION

This diagnostic software can test the ECUs of GM Models,including:

Engine Control Module, Transmission Control Module, Antilock Braking System, Supplemental Inflatable Restraint, Body Control Module, Instrument Panel Cluster, Heating and Air Conditioning, Tire Pressure Monitor, Electronic Suspension Control, Radio, Driver Door Module, Driver Position Module, Passenger Door Module, Remote Control Door Lock Receiver, Vehicle Comm. Interface Module, Immobilizer, Amplifier and so on.

Basic Functions:

Reading ECU information Reading DTCs Clearing DTCs Reading vehicle running data Vehicle component operation test

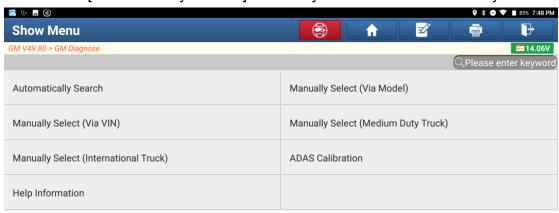
Special Functions:

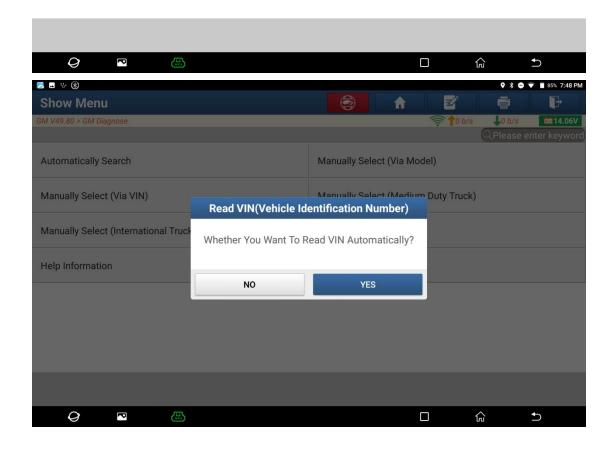
Engine Control Module:
 Oil Life Boost

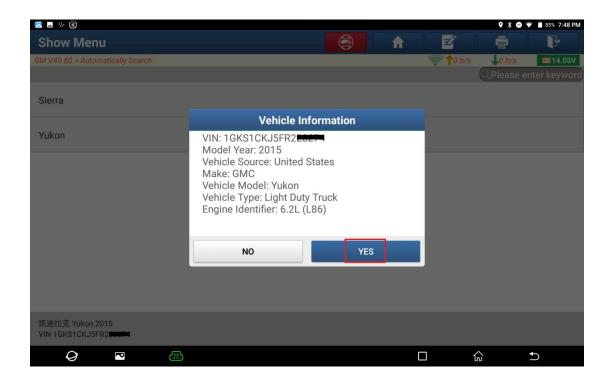
Oil Life Reset
Accelerator Pedal Position (APP) Learn



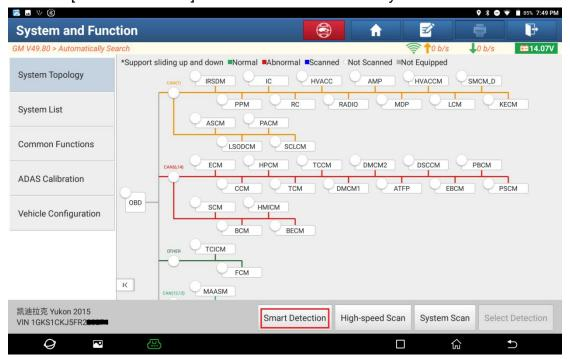
3. Choose [Automatically Search] to identify car models automatically.

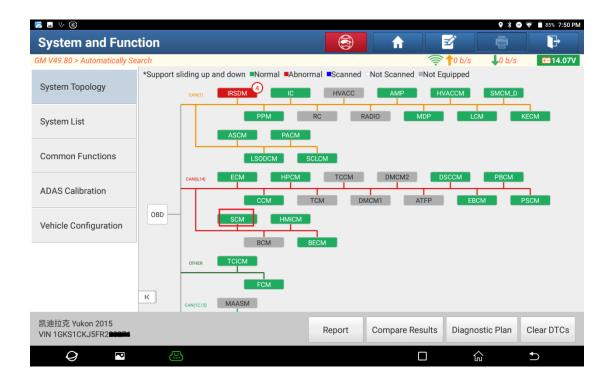




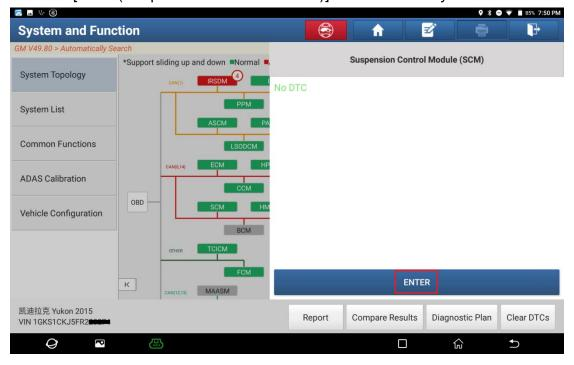


4. Click [Smart Detection] to scan the entire vehicle systems.





5. Click [SCM (Suspension Control Module)] to access the system.



6. Click [Special Functions].



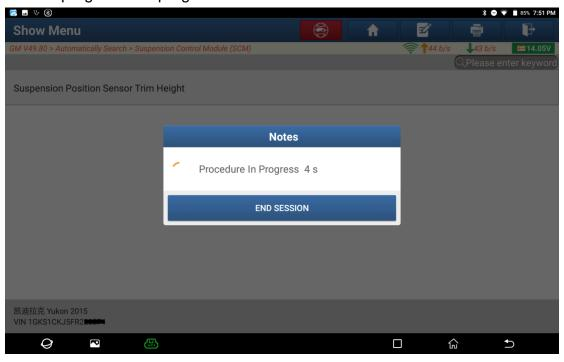


7. Choose [Suspension Position Sensor Trim Height].

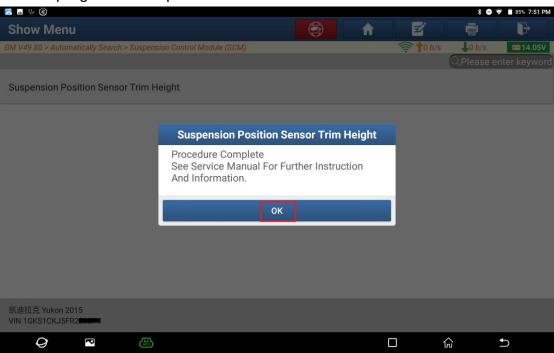




8. The program is in progress.



9. The program is completed.



Statement:

The content of this document is copyrighted by Shenzhen Launch Tech Co., Ltd., and no individual or organization may quote or reprint it without consent.