FIAT Argo Service Information Reset (Service Lamp Reset) Method

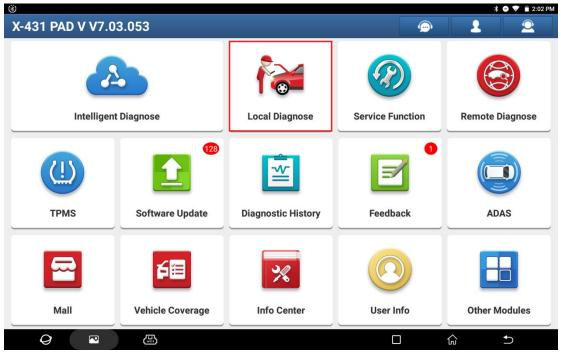
Supported equipment: Launch's full range of comprehensive diagnostic equipment

Current equipment: PAD V

Function description: After repair is completed for FIAT, service information reset is required.

Tested model: 2020/Fiat/Argo, VIN: 9BD358A4NLYJ*****

1. On a PAD V, choose [Local Diagnose] and then [FIAT] to test.



	e			0	Enter the model name
Ocal Diagnos	Common American	n European Asia	n Chinese Can Bi		Purchase
mostics for	Diagnostics for	Diagnostics for	Diagnostics for	Diagnostics for	Diagnostics for
ABARTH	ALFA ROMEO	DODGE	JEEP	LANCIA	MASERATI
by LAUNC	by LAUNCH	by LAUNCH	by LAUNCH	by LAUNC	H by LAU Diagnostics for
CADILLAC (CHINA)	BUICK (CHINA)	SGM	CHEVROLET (CHINA)	CHRYSLER	CADILLAC
by LAUNC	H by LAUNCH	by LAUNCI	H by LAUNCH	by LAUNC	H by LAUI
nostics for	Diagnostics for	Diagnostics for	Diagnostics for	Diagnostics for	Diagnostics for
BUICK	OPEL	ECUAID	FIAT	GM	ASTON MARTIN
<u> </u>					ک 1
® /ehicle Versio	n Information		Version #	□ û	♥ * ● ♥ ■ 200 ■ ■ ■ ■
© /ehicle Versic ftware ID			Version # V38.40		♥ 🕷 ● ♥ 🖬 2:02
© /ehicle Versic ftware ID		FIAT			♥ 🕷 ● ♥ 🖬 2:02
۲		FIAT	V38.40		♥ 🕷 ● ♥ 🖬 2:02
(e) (ehicle Version) oftware ID IAT troduction		FIAT	V38.40		♥ 🕷 ● ♥ 🖬 2:02
(e) (ehicle Versic oftware ID IAT troduction J Coverage:	on Information		V38.40 V38.40		
(ehicle Version oftware ID IAT troduction J Coverage: This Software Diagnor Control And Headlam	on Information	ling Engine, AT, ABS, SRS, A/4	V38.40 V38.40 C, Instrument, Power Steering, F	Body PC, Door Control, Tire F	
(e) (ehicle Versic oftware ID IAT troduction J Coverage: This Software Diagnor Control And Headlam (The Following Model side Functions Include:	ses All FIAT Series ECUs, Includ p, Etc. Is Covered Are Only For Referen	ling Engine, AT, ABS, SRS, A/4	V38.40 V38.40 C, Instrument, Power Steering, F	Body PC, Door Control, Tire F	
(a) (chicle Version) (chicle	on Information ses All FIAT Series ECUs, Includ p, Etc. is Covered Are Only For Referen tion	ling Engine, AT, ABS, SRS, A/4	V38.40 V38.40 C, Instrument, Power Steering, F	Body PC, Door Control, Tire F	
Cehicle Versic Cehicle Versic Control And Headiam (The Following Model Control And Headiam (The Following Model Control Informat Reading DTCs Celearing DTCs Reading Vehicle Runn	on Information ses All FIAT Series ECUs, Includ p, Etc. is Covered Are Only For Referen tion	ling Engine, AT, ABS, SRS, A/4	V38.40 V38.40 C, Instrument, Power Steering, F	Body PC, Door Control, Tire F	
Cehicle Versic Section Sectio	on Information ses All FIAT Series ECUs, Includ p, Etc. is Covered Are Only For Referen tion ing Data peration Test	ling Engine, AT, ABS, SRS, A/i	V38.40 V38.40 C, Instrument, Power Steering, F	Body PC, Door Control, Tire F	
Cehicle Versic Section 2012	ses All FIAT Series ECUs, Includ p, Etc. is Covered Are Only For Referen tion ing Data peration Test	ling Engine, AT, ABS, SRS, A/i	V38.40 V38.40 C, Instrument, Power Steering, F	Body PC, Door Control, Tire F	Image: Second system Image: Second system Image: Second system Pressure Control, Parking

2. Choose [Automatically Search] to identify car models automatically. After the car model is successfully identified, choose OK.

V 🖬 🛞	🕈 🖨 💙 💼 2:03 PM
Show Menu	
FIAT V38.40 > FIAT	🫜 🕇 471 b/s 🛛 🖡 417 b/s 🖽 12.39V
	Q Please enter keyword
Automatically Search	Manually Select
Help Information	ADAS Calibration

<i>Q</i> P	6				ŵ	€
Ŷ					♥ *	🕩 🐨 🚊 10:01 AM
Show Menu		f	Z	2		F
FIAT V38.40 > FIAT				🤶 🕇 0 b/	6	E12.07V enter keyword
Automatically Search	FIAT					
Help Information	VIN:9BD358A4NLYJ Model Name:Argo Model Year:2020 Body Name:6H Car Code:0x000000x0803 Please Record Or Print The I Page Which Is Useful For Yo Market Service Center. If Identified Wrong Vehicle N And Manually Select Menu T	Information ou To Query Model, Pleas	After- se Return			
	CANCEL	ок				
Q 🖸 🖉	3				ፍ	€

3. Choose [Yes] to unlock the SGW.

			♥ *	\varTheta 💎 📋 2:03 PM
FIAT	f	₹Ž		P
			🤶 🕇 2.70 kb/	/s 🕹2.78 kb/s
The Vehicle Is Equipped With SGW (Security Gateway) Module. Do You Want To Login With FCA Account To Unlock SGW (Security Gatew Supports European Region Or North American Region(USA & Canada & N Your Dealer.			1 The Busine	ess Area Of
YES - Login With FCA Account, Unlock The SGW (Supports'Version Infor Stream','Actuation Test'And'Special Function') *NO* - Not Unlock SGW (Only Supports'Version Information','Read DTC'An			ad Data	
Without Unlocking SGW (Security Gateway). The Diagnostic Software Only Supports'Version Information','Read DTC'A	nd'Read Da	ita Stream'	Functions.	
Yes NO				
	Г		ណ៍	€

4. Choose [North America] for the region.

🖬 🐺 🛞				♀ * e	💎 📋 2:03 PM
FIAT		A	Ľ		ŀ
			🔷 🛜 🕇 455 b/s	s 🕹 🕹 462 b/s	🖽 12.41V
	(Security Gateway) Module. count To Unlock SGW (Security Gatew h American Region(USA & Canada & I			The Busines	ss Area Of
YES - Login With FCA Account, L	Sign in to unlock SGW		nd DTC','Read	d Data	
Stream', Actuation Test'And'Specia *NO* - Not Unlock SGW (Only Sup	Region Select	▼	Stream')		
Without Unlocking SGW (Security The Diagnostic Software Only Sur	North America		ta Stream'Fu	unotiono	
The Diagnostic Software Only Su	European		ta Stream Fu	inctions.	
	Other				
_					
Q 🖸 🚇		C	」		\supset

5. Input the login user name and password, and click OK.

- 4. (3)				♥ ≯	🗢 🔻 📋 2:04 PM
FIAT		A	Ľ		P
				† 0 b/s	↓ 0 b/s
The Vehicle Is Equipped With SGW Do You Want To Login With FCA A Supports European Region Or Nor Your Dealer.	(Security Gateway) Module.	м	? epends Or	n The Busin	ess Area Of
YES - Login With FCA Account, L	Sign in to unlock SGW	Help	d DTC','Re	ad Data	
Stream', Actuation Test'And'Specia *NO* - Not Unlock SGW (Only Sup)	North America	•	Stream')		
Without Unlocking SGW (Security The Diagnostic Software Only Su	Username		ta Stream'	Functions.	
	Password				
	Retrieve Password New	<u>Registration</u>			
	SKIP	К			
Q 🔹 🕒		(ک	Ð

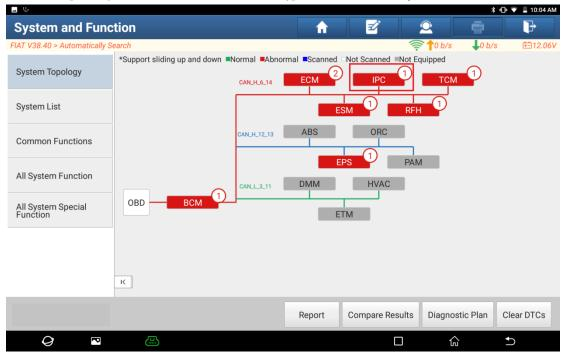
6. Unlocking is successful. Click OK.

国 				\$ €	🗢 🔻 🖹 2:05 PM
FIAT		A	E		P
				🤶 🕇 383 b/s	↓ 173 b/s
	(Security Gateway) Module. ccount To Unlock SGW (Security Gatew h American Region(USA & Canada & N			n The Busine	ess Area Of
YES - Login With FCA Account, L	alook The SGM (Supports') Version Info	rmation' 'Do	nd DTC','Re	ad Data	
Stream', Actuation Test'And'Specia	Prompt Information				
NO - Not Unlock SGW (Only Supp			Stream')		
Without Unlocking SGW (Security	Secure Gateway Unlocked Successfu	Illy!			
The Diagnostic Software Only Su			ta Stream'	Functions.	
	ок				
<i>Q</i> •		[<u>ل</u>	♪

-					* ⊡ ▼	📕 10:01 AM
System and Fund	tion	î	z⁄			₽
FIAT V38.40 > Automatically S	Search		4	🛜 🕇 0 b/s 👘 🧃	↓ 0 b/s	€=12.10V
System Topology	*Support sliding up and down ■Normal ■Abnormal	ECM	anned ≡Not	Equipped TCM		
System List		ESM		-H		
Common Functions	CAN_H_12_13	ABS	ORC			
All System Function	CAN.L.3.11	DMM EPS	HVAC	M		
All System Special Function	OBD BCM	ЕТМ]			
	к					
	Smart Det	ection High-sp	eed Scan	System Scan	Select De	tection
Ø P				<u>ک</u>	Ð	

7. Click [Smart Detection] to scan the entire vehicle systems.

8. Click [IPC (Instrument Panel Cluster)] to access the system.



9. Click [Special Function] and click OK.

π. ά.	涍 🕕 💎 💄 10:05 AM
Show Menu	↑ 2 ₽ ₽
FIAT V38.40 > Automatically Search > Argo > 2020 > IPC (Instrument Panel Clust	er) ⊞12.06V
	QPlease enter keyword
Module Information	Read Fault Code
Clear Fault Memory	Read Data Stream
Actuation Test	Special Function
Configuration	

Q 🔹 (â	Ð
<u>ب</u> ۲				k	🕩 💎 🔒 10:06 AM
Show Menu		• •	2		F
FIAT V38.40 > Automatically Search > Arg	jo > 2020 > IPC (Instrument Panel Clust	er)	()		s ⊞12.10V enter keyword
Module Information		Read Fault Code			
Clear Fault Memory	Special	Read Data Stream			
Actuation Test	Caution: Special Function Status Of Vehicle.	on Will Change The			
Configuration	CANCEL	ок	-		
	CANCEL				
Q 🖸 (<u>ل</u> م	đ

10. Choose [Misc Function].

				* @	💎 🛢 10:06 AM
Show Menu		₹Ź	2		ŀ
FIAT V38.40 > Automatically Search > Argo > 2020 > IPC (Instrument Panel Cluster)			🛜 🕇 0 b/s	↓ 0 b/s	⊞ 12.10V
				्र <mark>Please en</mark>	ter keyword
Misc Function					

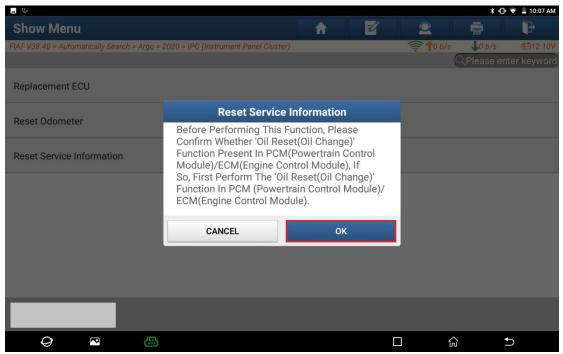
Q	P	u			G	↑	

11. Choose [Reset Service Information].

м Ч			* 🕩	💎 🚊 10:06 AM		
Show Menu	f	Z ∕	2		ŀ	
FIAT V38.40 > Automatically Search > Argo > 2020 > IPC (Instrument Panel Cluster)			🛜 🕇0 b/s	↓ 0 b/s	🖽12.10V	
	Q Please enter					
Replacement ECU						
Reset Odometer						
Reset Service Information						

0	P	B			ن	€	

12. Click OK.



13. Click OK.

上						* ⊕ 🔻	a 10:07 AM
Show Menu		A	Ľ		2		P
FIAT V38.40 > Automatically Search > A	rgo > 2020 > IPC (Instrument Panel Cluster)			1	🛜 🕇 0 b/s	4 0 b/s	⊞12.10V
							r keyword
Replacement ECU							
Reset Odometer							
neset odometer	Reset Service	Informatio	on				
Reset Service Information	This Routine Will Reset The Service Informa- tion After A Service Has Been Performed. This Procedure Must Be Done Every Time Coupon Servicing Is Performed.						
	CANCEL	(ок				
<i>Q</i> [¬]	愚				ĥ	ì 🕈	

w					* 🕩 🛡	🛢 10:08 AM
Show Menu		A	Ľ	2		P
FIAT V38.40 > Automatically Search > Argo >	2020 > IPC (Instrument Panel Cluster)			🛛 🛜 🕇 0 b/s	; ↓0 b/s	⊞12.06V
					Q Please ente	
Replacement ECU						
Deced O lange terr						
Reset Odometer	Reset Service	Information				
Reset Service Information	Service Information Have	Reen Reset				
		Deen needet.				
	ок					
Q 🗠 😬] 1		

14. Click OK. Program execution is completed.

Statement:

The content of this document is copyrighted by Shenzhen Launch Tech Co., Ltd., and no individual or organization may quote or reprint it without consent.