## **Basic Settings of VW Lamando Sliding Sunroof Control Unit**

**Function description:** On VW Lamando, the 09 central electrical device has the active/static DTC: B13C654 sliding sunroof control unit-no basic settings. The function of "04 Basic Settings" needs to be performed.

Supported products: Launch PRO or PAD series comprehensive diagnostic equipment

**Tested model:** VW Lamando 2016, VIN: LSVCR2BM6GN\*\*\*\*\*\* (See the following figure)



## **Procedure:**

1. The 09 central electrical device has the active/static DTC: B13C654 sliding sunroof control unit - no basic settings. (See the following figure.)





Figure 1

2. Choose [04 Basic Settings]. (See the following figure.)

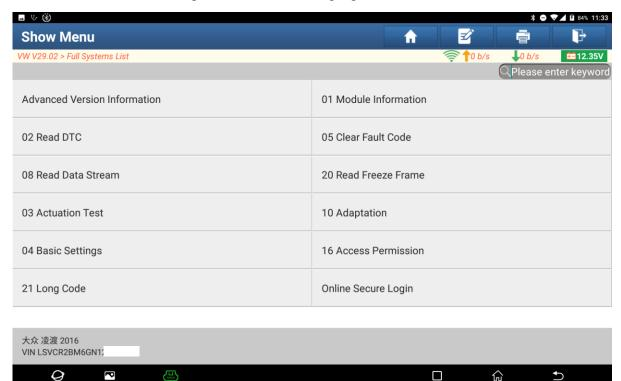


Figure 2

3. Choose [Sunroof]. (See the following figure.)

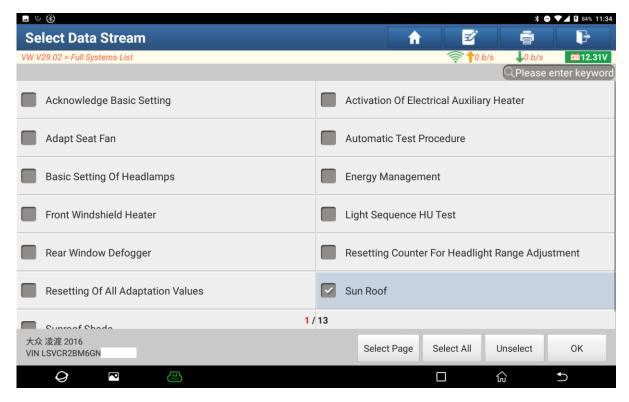


Figure 3

4. Click [Adjust]. (See the following figure.)

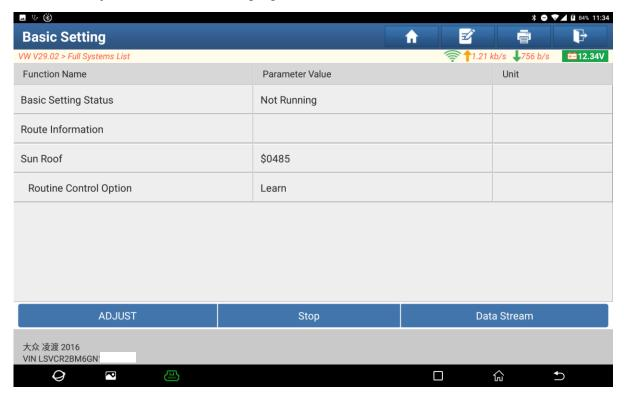


Figure 4

5. The value of the basic setting status is changed to "Finished Correctly". (See the

following figure.)

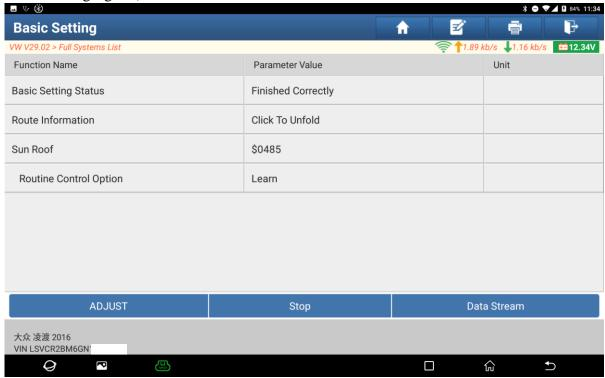


Figure 5

6. The DTC status changes from "Active/Static" to "Passive/Sporadic". (See the following figure.)

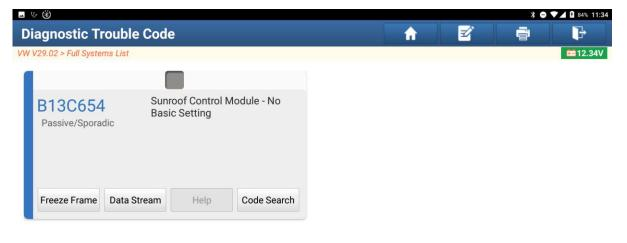
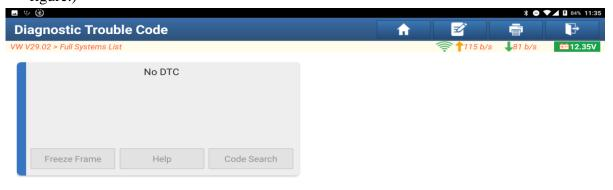




Figure 6

7. After DTC clearing, the 09 central electrical device has no DTC. (See the following figure.)





## **Statement:**

The content of this document is copyrighted by Shenzhen Launch Tech Co., Ltd., and no individual or organization may quote or reprint it without consent.