2012 Passat "09 Electric Central Electronic Device" Hiding Function Operation Method

| Product Model | Date | Number |
|---------------|----------|--------|
| X-431 Series | 20161108 | |

Vehicle Coverage:

• Shanghai VW Passat, 2012, VIN:LSVCB2A40CN02*** as shown in Figure 1.



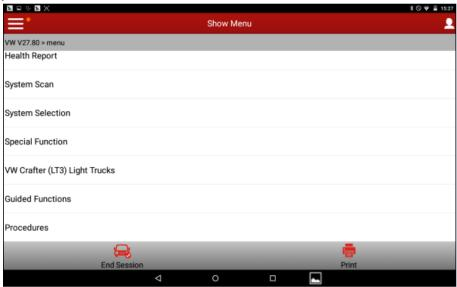
Figure 1

Prerequisites:

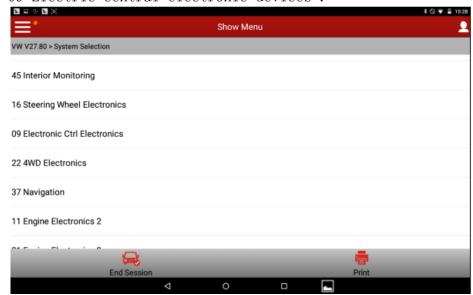
- The ignition switch is on.
- Battery voltage is kept above 12V.
- The WiFi is good, otherwise, poor signal may cause diagnostic fault.

Procedure:

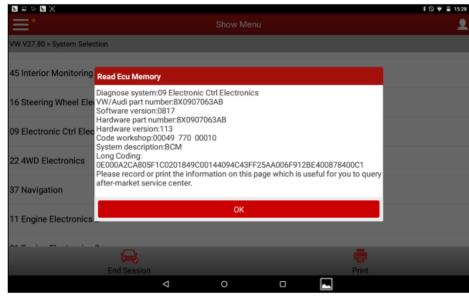
- 1). Choose Shanghai VW V27.80 or a later version.
- 2). Choose System Selection.



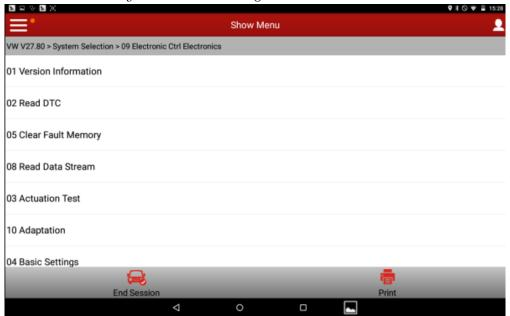
3). Choose "09 Electric central electronic devices".



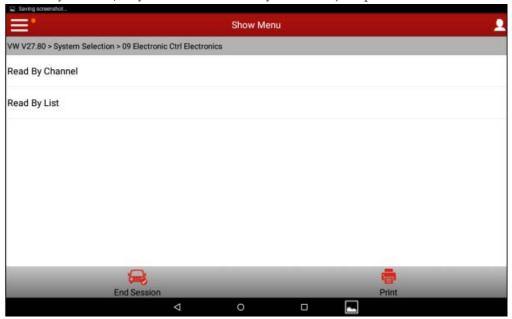
4). The ECU information of 09 Electric central electronic devices is displayed.



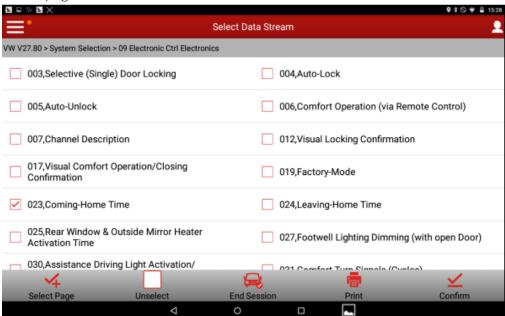
5). Choose "10 Channel adjustment matching".



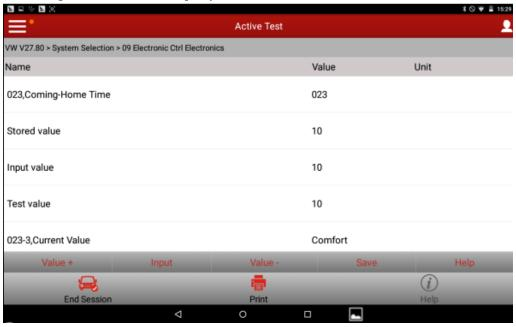
6). Choose Read by List (if you choose Read by Channel, input the channel number 000).



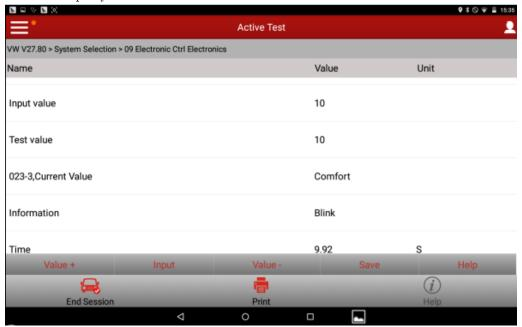
7). Choose "023, go home time" and click OK.



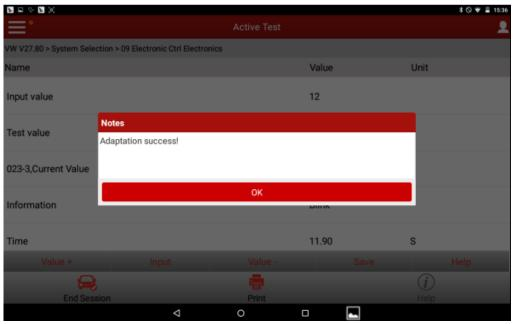
8). The following values are displayed.



9). Here, increasing 2s is taken as an example. Click Value+ twice. The following values are displayed.



10). Click Save. Channel matching is successful. Click OK. Setting the go-home duration from 9.92s to 11.90s is successful.



Statement:

Shenzhen Launch Tech Co., Ltd. reserves all rights for the content in this document. Any individual or organization reproducing or using this document is not allowed without prior permission.



LAURON