# Deceleration sensor 0 Point Calibration

### **Function Description:**

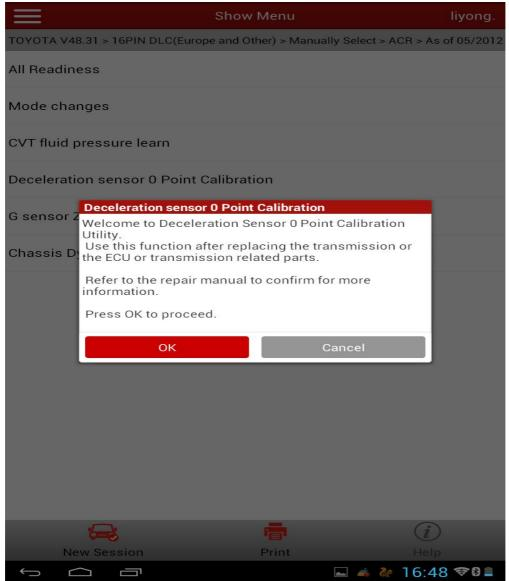
Use this function after replacing the transmission or the ECU or transmission related parts.

#### Attention:

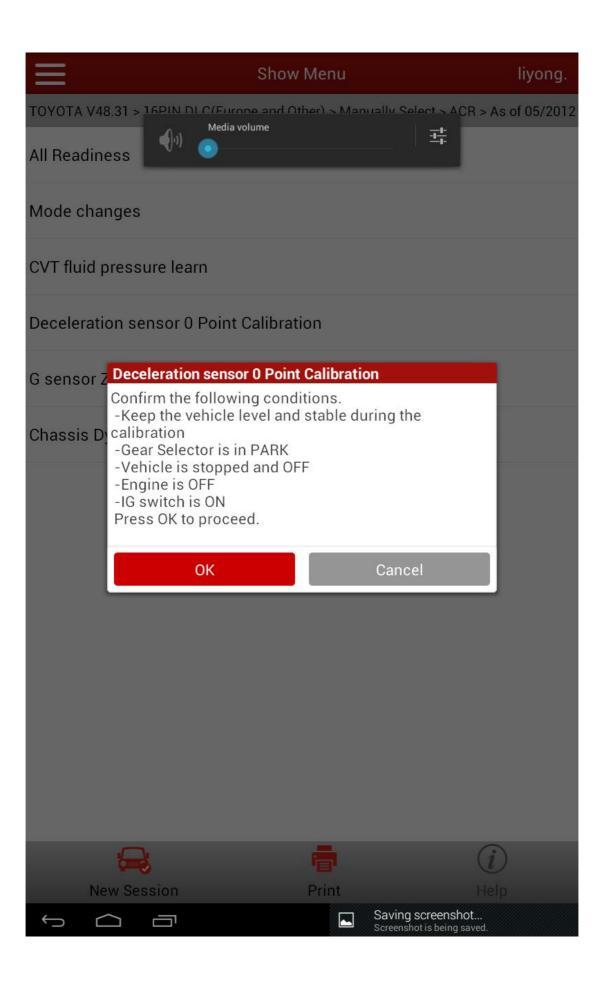
Keep the vehicle level and stable during the calibration, Gear Selector is in  $\ensuremath{\mathsf{PARK}}\xspace$ 

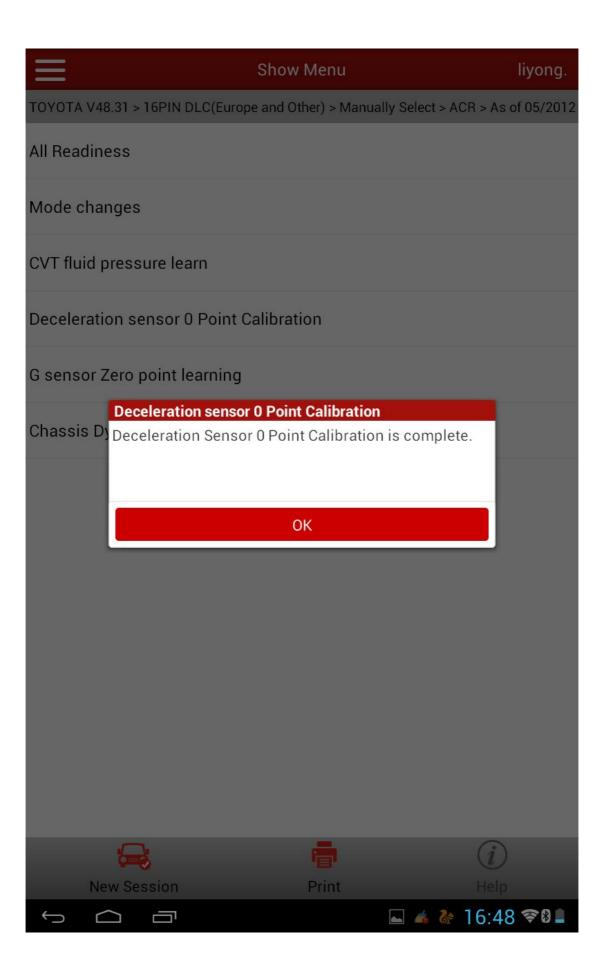
#### Instruction:

1).comprises the following steps:



$\equiv$	Show	Menu		liyong.
TOYOTA V48.31 > 16PIN DLC(Europe and Other) > Manually Select > ACR > As of 05/2012				
All Readiness				
Mode change	2S			
CVT fluid pressure learn				
Deceleration sensor 0 Point Calibration				
G sensor Z	eceleration sensor 0 Point elcome to Deceleration Se		t Calibration	
OL D Us	Utility. Use this function after replacing the transmission or the ECU or transmission related parts.			
	efer to the repair manual to ormation.	o confirm fo	r more	
Pr	ess OK to proceed.			
	ОК	C	Cancel	
6	3	-	(i)	
	Session	Print		
Ĵ			🖬 💰 褖 16:48	8 🗇 🛚 🛓





## Declare:

The document is owned by the Shenzhen City, the copyright of the LAUNCH Technologies Inc, and no individual or entity shall be quoted or reproduced without consent.

LAUNCH